

Journal of Pharmaceutical Research International

**33(47B): 908-915, 2021; Article no.JPRI.74445 ISSN: 2456-9119** (Past name: British Journal of Pharmaceutical Research, Past ISSN: 2231-2919, NLM ID: 101631759)

# Effect of Sustained Isometric and Isotonic Exercises on Blood Pressure and Heart Rate Variability – A Comparative Study

S. Sneha Harshini<sup>1</sup>, G. Sridevi<sup>2\*</sup> and S. Preetha<sup>2</sup>

<sup>1</sup>Saveetha Dental College and Hospitals, Saveetha Institute of Medical and Technical Sciences, Saveetha University, India. <sup>2</sup>Department of Physiology, Saveetha Dental College and Hospital, Saveetha Institute of Medical and Technical Sciences, Saveetha University, India.

## Authors' contributions

This work was carried out in collaboration among all authors. All authors read and approved the final manuscript.

## Article Information

DOI: 10.9734/JPRI/2021/v33i47B33204 <u>Editor(s):</u> (1) Dr. Syed A. A. Rizvi, Nova Southeastern University, USA. <u>Reviewers:</u> (1) Elham Shakoor, Shiraz University, Iran. (2) Saeed Javed, The Islamia University of Bahawalpur, Pakistan. Complete Peer review History: <u>https://www.sdiarticle4.com/review-history/74445</u>

Original Research Article

Received 04 August 2021 Accepted 09 October 2021 Published 05 November 2021

# ABSTRACT

**Introduction:** Isometric exercises are contractions of a particular muscle which doesn't noticeably change length and the affected joint doesn't move [1]. Isotonic exercises involve contracting muscle shortens against a constant weight, as when lifting as weight [2,3]. These two different types of exercise have profound changes in the body affecting the respiratory and cardiovascular systems [4]. Studies comparing the effectiveness of isotonic and isometric exercises on blood pressure and heart rate variability (HRV) were scanty [5].

**Objective:** The present study planned to investigate and compare the efficacy of isometric as well as isotonic exercises on changes in blood pressure, heart rate and HRV.

Materials and methods: 10 normal healthy subjects in the age group 17-20 years of both genders participated in the study. All the subjects were assessed under three different conditions: Resting state, After isotonic exercises (20 repetitions of straight leg raise) and After isometric exercises 2 mins of sustained abdominal exercises). After each procedure, blood pressure and heart rate variability were calculated.

<sup>\*</sup>Corresponding author: E-mail: sridevig.sdc@saveetha.com;

**Results:** Isometric exercises cause reduction of systolic and diastolic blood pressure, mean arterial pressure while pulse rate increases significantly. Isotonic exercises increase the systolic and diastolic blood pressure and mean arterial pressure significantly. The result is statistically significant with p<0.050.

**Conclusion:** Thus it can be concluded an innovative finding that isometric exercise causes profound decline in blood pressure and increased heart rate variability thus showing a negative impact on cardiovascular health. So it can be concluded that isotonic exercise improves the circulation and supports the cardiovascular system and strengthens the muscle, improves bone density and boosts cardiac function

Keywords: Isotonic; isometric; exercise; blood pressure; pulse rate; HRV; innovative.

## 1. INTRODUCTION

There are two types of exercise: isotonic and isometric [6]. Isotonic exercise is performed by rhythmic muscular contractions that involve muscle length, using a relatively small force. Isometric exercise involve no change in muscle length but done with by a relatively large force [7].

Isometric exercise with sustained voluntary contractions of a muscle have a unique effect on the cardiovascular system [8,9]. At the onset of isometric exercise, increased heart rate, cardiac output and sympathetic outflow are responsible for the initial increases in SBP and DBP [10]. Generally compared to dynamic exercises, isometric exercises elicit a stronger chemoreflex response, as blood flow within and the release of metabolites from the muscle is limited [11].

Blood pressure is the lateral pressure exerted by blood on the walls of the arteries. This parameter is highly sensitive to changes in exercise either isometric or isotonic. Heart rate variability has been used as a noninvasive method to evaluate heart rate regulation by the parasympathetic and sympathetic divisions of the autonomic nervous system. It is accepted that regular enhanced exercises can effectively restore arterial blood pressure [12-14]. There is limited evidence that resistance training may also lower blood pressure, but the published results are equivocal, with some studies showing decreases. Hypertension is characterised by increased blood pressure and autonomic dysfunction, both thought to be improved with exercise training [15]. Our team has extensive knowledge and research experience that has translate into high quality publications[16-25]. The aim of the study is to compare the blood pressure and heart rate variability after performing isometric and isotonic exercises [26].

## 2. MATERIALS AND METHODS

#### 2.1 Sample Size

10 normal healthy subjects in the age group 17-20 years of both genders participated in the study. The subjects with muscle injury, history of cardiovascular problem and menstrual periods were excluded from the study. The independent variables are age, sex, height, weight, BMI and the dependent variable is the effect of exercise on all the parameters. The subjects were assessed under three different conditions:

- 1. Resting state.
- 2. After isotonic exercises. (20 repetitions of straight leg raise) After a resting period of one hour, isometric exercises were asked to perform.
- 3. After isometric exercises (2 mins of sustained abdominal exercises)

The changes in BP were determined using a sphygmomanometer. The systolic and diastolic BP are determined auscultatory method, mean arterial pressure is DBP+1/3 of pulse pressure, pulse rate was determined in the radial artery and pulse pressure is determined by the difference between SBP- DBP. HRV was determined in lead 2 ECG. HRV was calculated using 30:15 (ratio which is calculated as a quotient of the maximal (around 30th heartbeat) to minimal (near 15th heartbeat) RR interval in this period.).

The data was analysed using paired independent t-test using SPSS Version 23.0 with p value <0.05.

# 3. RESULTS

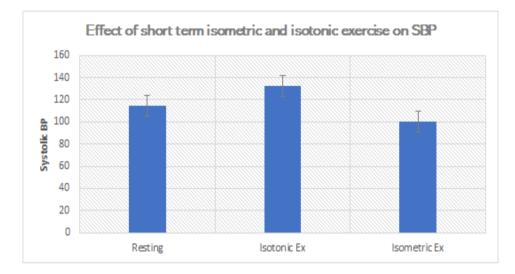
Isometric exercises cause reduction of systolic(p=0.002) and diastolic blood pressure

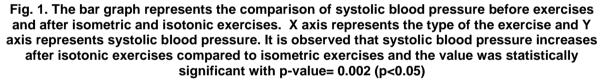
(p=0.029), mean arterial pressure(p=0.008) and increase in pulse rate (p=0.002) compared to resting state and isotonic exercises which is statistically significant.(p<0.05). (Fig 1&2) Isometric exercises cause decrease in pulse pressure (p=0.602) while there is a mild increase in heart rate variability (p=0.285) but it was nonsignificant (p>0.05) (Fig 3).

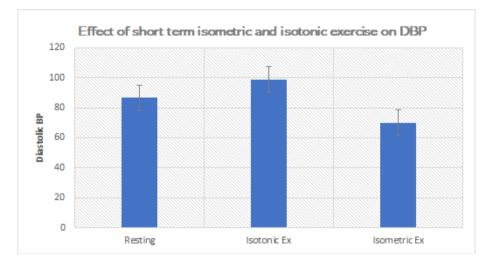
Isotonic exercises increase the systolic (p=0.012) and diastolic blood pressure (p=0.003) and mean

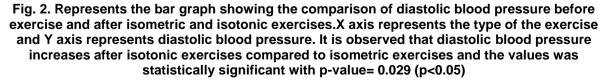
arterial pressure (p=0.007) with statistical significance. (p<0.05) (Fig 1 &2). Isotonic exercises increase pulse pressure (p= 0.567) and pulse rate (p=0.125) and decrease heart rate variability (p=0.265). (Fig 3, 5, 6) This result is non-significant with (p>0.05).

There was no significant changes in heart rate variability in isometric and isotonic exercisers compared to resting state (Fig 6).

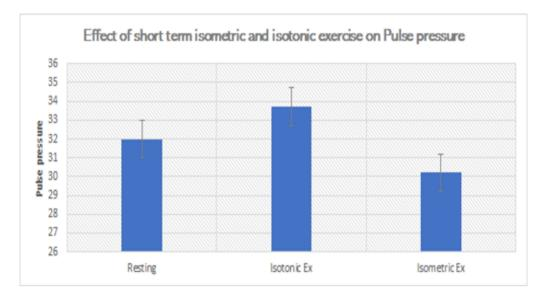


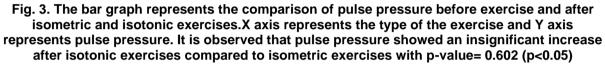






Harshini et al.; JPRI, 33(47B): 908-915, 2021; Article no.JPRI.74445





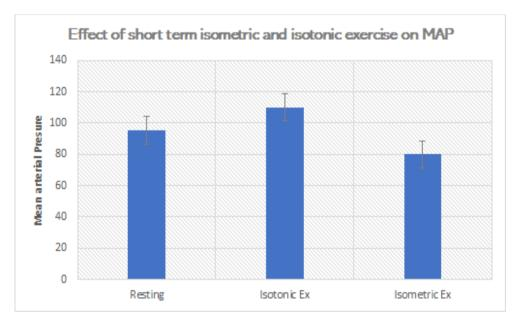


Fig. 4. The bar graph represents the comparison of mean arterial pressure before exercises and after isometric and isotonic exercises.X axis represents the type of the exercise and Y axis represents mean arterial pressure. It is observed that mean arterial pressure increases after isotonic exercises compared to isometric exercises and the value was statistically significant with p-value= 0.008 (p<0.05)

#### 4. DISCUSSION

The present study observed a reduced SBP, DBP, MAP and it was consistent with previous reports by Millar et al, who observed that reduced systolic BP and diastolic BP in five minutes after isometric exercise at 30% MVC

[27]. The differences might be that short term isometric exercises have a hypotensive effect which is fast and is perhaps only temporary and could return after 15 minutes [28,29]. There was a significant increase in pulse rate after isometric exercise due to sympathetic stimulation as an anticipatory effect of exercise [30]. Harshini et al.; JPRI, 33(47B): 908-915, 2021; Article no.JPRI.74445

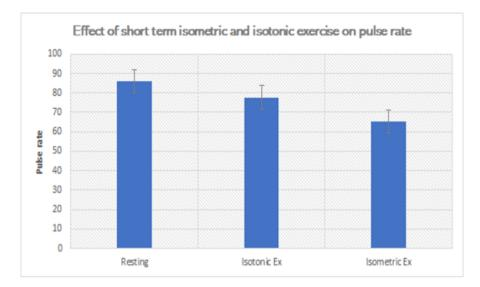


Fig. 5. The bar graph represents the comparison of pulse rate before exercises and after isometric and isotonic exercises.X axis represents the type of the exercise and Y axis represents pulse rate.It is observed that pulse rate increases after isometric exercises compared to isotonic exercises and the value was statistically significant with p-value= 0.002(p<0.05)

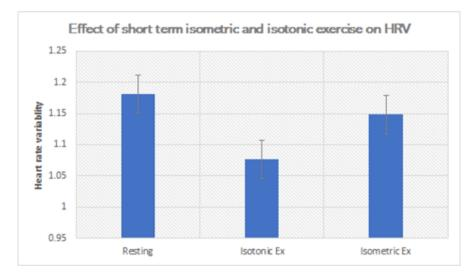


Fig. 6. The bar graph represents the comparison of systolic and diastolic blood pressure before exercises and after isometric and isotonic exercises.X axis represents the type of the exercise and Y axis represents heart rate variability. It is observed that heart rate variability decreases after isotonic exercises while after isometric exercises it increases.It is observed that heart rate variability showed an insignificant increase after isometric exercises compared to isotonic exercises with p-value= 0.285 (p<0.05)

After isotonic exercise, the SBP showed an increase due to increased venous return to the heart and Increased DBP and PR may be due to increased peripheral resistance and sympathetic stimulation (Guyton and hall 2000) The increase in SBP and DBP is an important mechanism for improving the circulation and meeting the oxygen demand of the [31] tissues.

There was a non- significant increase in HRV after isometric exercise compared to isometric exercise.[31]This may be attributed to the lower sample size taken [32,33].

Previous reports suggested that Isotonic exercise involves volume overload of the heart and improves oxygen consumption, increases the heart rate, stroke volume and cardiac output which increases the systolic blood pressure [34,35]. During isotonic exercise, there is a decrease in peripheral resistance and the diastolic blood pressure may fall [36]. In contrast to our findings, Isometric exercise increases the pressure overload to the heart and induces a sudden increase of blood pressure, whereas the increase in oxygen consumption and cardiac output is limited [37]. This increased load in isometric exercise may be difficult to control, which makes isometric exercise unsuitable [38].

The limitation of the study is that the sample size taken is very small with only 10 subjects hence to compare for a better statistical significance, a larger perspective should be taken [39]. This study is limited to comparing the heart rate variability and blood pressure after performing isometric and isotonic exercises alone, the study can be extended to compare the respiratory and blood parameters as well in future [40].

# 5. CONCLUSION

Thus it can be concluded that isometric exercise causes profound non significant decline in blood pressure and increased heart rate variability, indicating a negative impact on cardiovascular health compared to isotonic exercise. So, isotonic exercises would be a better suitable exercise regime as it strengthens the muscle, improves bone density and boosts cardiac function.

# FUNDING

Organisation name from which the student received funding. Saveetha Dental College and Hospitals, Saveetha Institute of Medical and Technical Science, Saveetha University.

# CONSENT AND ETHICAL APPROVAL

As per international standard or university standard guideline participant consent and ethical approval has been collected and preserved by the authors.

# ACKNOWLEDGEMENT

The authors would like to thank the study participants for their participation for their kind cooperation throughout the study.

## **COMPETING INTERESTS**

Authors have declared that no competing interests exist.

## REFERENCES

- Barabadi H, Mojab F, Vahidi H, Marashi B, Talank N, Hosseini O, et al. Green synthesis, characterization, antibacterial and biofilm inhibitory activity of silver nanoparticles compared to commercial silver nanoparticles. Inorganic Chemistry Communications. 2021;129:108647. Available:https://doi.org/10.1016/j.inoche.2 021.108647.
- Bharath B, Perinbam K, Devanesan S, AlSalhi MS, Saravanan M. Evaluation of the anticancer potential of Hexadecanoic acid from brown algae Turbinaria ornata on HT–29 colon cancer cells. Journal of Molecular Structure. 2021;1235:130229. Available:https://doi.org/10.1016/j.molstruc. 2021.130229.
- 3. Clarizia G, Bernardo P. Diverse Applications of Organic-Inorganic Nanocomposites: Emerging Research and Opportunities: Emerging Research and Opportunities. IGI Global; 2019.
- Egbuna C, Mishra AP, Goyal MR. Preparation of Phytopharmaceuticals for the Management of Disorders: The Development of Nutraceuticals and Traditional Medicine. Academic Press; 2020.
- Ezhilarasan D. Critical role of estrogen in the progression of chronic liver diseases. Hepatobiliary & Pancreatic Diseases International 2020;19:429–34. Available:https://doi.org/10.1016/j.hbpd.20 20.03.011.
- 6. Gowhari Shabgah Α. Ezzatifar F. Aravindhan S. Olegovna Zekiv A. Ahmadi M. Gheibihavat SM. et al. Shedding more light on the role of Midkine in carcinoma: hepatocellular New perspectives on diagnosis and therapy. IUBMB Life. 2021;73:659-69.
- Kim J, Kim K, Jang M. Cyber-Physical Battlefield Platform for Large-Scale Cybersecurity Exercises. 2019 11th International Conference on Cyber Conflict (CyCon) 2019.

Available:https://doi.org/10.23919/cycon.20 19.8756901.

8. Lynch WC, Schuri U, D'Anna J. Effects of Isometric Muscle Tension on Vasomotor Activity and Heart Rate. Psychophysiology. 1976;13:222–30. Available:https://doi.org/10.1111/j.1469-

- 8986.1976.tb00102.x.
  9. Hassan W. Comparison of Effectiveness of Isometric Exercises with and without Stretching Exercises in Non Specific Cervical Pain. International Journal of Physiotherapy 2016;3. Available:https://doi.org/10.15621/ijphy/201 6/v3i3/100848.
- 10. J PC, Marimuthu T, C K, Devadoss P, Kumar SM. Prevalence and measurement of anterior loop of the mandibular canal using CBCT: A cross sectional study. Clin Implant Dent Relat Res 2018;20:531– 4.
- Millar PJ, McCartney N, MacDonald MJ. Effects of 8-Week Isometric Handgrip Training on Resting Arterial Pressure. Medicine & Science in Sports & Exercise 2006;38:S6. Available:https://doi.org/10.1249/00005768
- -200611001-00022.
  12. Mudigonda SK, Murugan S, Velavan K, Thulasiraman S, Krishna Kumar Raja VB. Non-suturing microvascular anastomosis in maxillofacial reconstruction- a comparative study. J Craniomaxillofac Surg 2020; 48:599–606.
- 13. Nambi G, Kamal W, Es S, Joshi S, Trivedi P. Spinal manipulation plus laser therapy versus laser therapy alone in the treatment of chronic non-specific low back pain: a randomized controlled study. Eur J Phys Rehabil Med. 2018;54:880–9.
- Jankowski CM. A Comparison of Elastic Tubing and Isotonic Resistance Exercises. Yearbook of Sports Medicine 2011; 2011:80–1. Available:https://doi.org/10.1016/j.yspm.20 11.03.060.
- 15. Shvartz E. Effect of Isotonic and Isometric Exercises on Heart Rate. Research Quarterly American Association for Health, Physical Education and Recreation 1966;37:121–5. Available:https://doi.org/10.1080/10671188 .1966.10614744.
- Sathish T, Karthick S. Wear behaviour analysis on aluminium alloy 7050 with reinforced SiC through taguchi approach. Journal of Materials Research and Technology. 2020;9:3481–7.
- 17. Campeau PM, Kasperaviciute D, Lu JT, Burrage LC, Kim C, Hori M, et al. The genetic basis of DOORS syndrome: an

exome-sequencing study. Lancet Neurol. 2014;13:44–58.

- Dhinesh B, Niruban Bharathi R, Isaac JoshuaRamesh Lalvani J, Parthasarathy M, Annamalai K. An experimental analysis on the influence of fuel borne additives on the single cylinder diesel engine powered by Cymbopogon flexuosus biofuel. J Energy Inst. 2017;90:634–45.
- Parthasarathy M, Isaac JoshuaRamesh Lalvani J, Dhinesh B, Annamalai K. Effect of hydrogen on ethanol-biodiesel blend on performance and emission characteristics of a direct injection diesel engine. Ecotoxicol Environ Saf. 2016;134:433–9.
- Gopalakannan S, Senthilvelan T, Ranganathan S. Modeling and Optimization of EDM Process Parameters on Machining of Al 7075-B4C MMC Using RSM. Procedia Engineering. 2012;38:685– 90.
- Lekha 21. L. Raia KK. Raiagopal G. Easwaramoorthv D. Synthesis. spectroscopic characterization and antibacterial studies of lanthanide(III) Schiff base complexes containing N, O donor atoms. J Mol Struct. 2014;1056-1057:307-13.
- 22. Neelakantan P, Cheng CQ, Mohanraj R, Sriraman P, Subbarao C, Sharma S. Antibiofilm activity of three irrigation protocols activated by ultrasonic, diode laser or Er:YAG laser *In vitro*. Int Endod J. 2015;48:602–10.
- Sahu D, Kannan GM, Vijayaraghavan R. Size-dependent effect of zinc oxide on toxicity and inflammatory potential of human monocytes. J Toxicol Environ Health A. 2014;77:177–91.
- Kavitha M, Subramanian R, Narayanan R, Udhayabanu V. Solution combustion synthesis and characterization of strontium substituted hydroxyapatite nanocrystals. Powder Technol. 2014;253: 129–37.
- Devashankar 25. Vijayakumar GNS. S, Rathnakumari Sureshkumar Р Μ, electrospun Synthesis ZnO/CuO of nanocomposite fibers and their dielectric and non-linear optic studies. J Alloys Compd. 2010;507:225-9.
- 26. Kamath SM, Manjunath Kamath S, Jaison D, Rao SK, Sridhar K, Kasthuri N, et al. In vitro augmentation of chondrogenesis by Epigallocatechin gallate in primary Human chondrocytes Sustained release model for cartilage regeneration. Journal of Drug

Delivery Science and Technology 2020;60 :101992.

Available:https://doi.org/10.1016/j.jddst.202 0.101992

- 27. Solai Prakash AK, Devaraj E. Cytotoxic potentials of S. cumini methanolic seed kernel extract in human hepatoma HepG2 cells. Environ Toxicol 2019;34:1313–9.
- 28. Sturm JE. The Effects of Isometric and Isotonic Exercises on Cardiovascular Efficiency of Seventh Grade Girls;1972.
- 29. Rajakumari R, Volova T, Oluwafemi OS, Rajesh Kumar S, Thomas S, Kalarikkal N. Grape seed extract-soluplus dispersion and its antioxidant activity. Drug Dev Ind Pharm. 2020;46:1219–29.
- RH, Hannah R, Ramani P, Ramanathan A, Jancy MR, Gheena S, et al. CYP2 C9 polymorphism among patients with oral squamous cell carcinoma and its role in altering the metabolism of benzo[a]pyrene. Oral Surgery, Oral Medicine, Oral Pathology and Oral Radiology 2020;130: 306–12. Available:https://doi.org/10.1016/j.oooo.20

Available:https://doi.org/10.1016/j.oooo.20 20.06.021.

 Santhakumar P, Roy A, Mohanraj KG, Jayaraman S, Durairaj R. Ethanolic Extract of Capparis decidua Fruit Ameliorates Methotrexate-Induced Hepatotoxicity by Activating Nrf2/HO-1 and PPARγ Mediated Pathways. Indian Journal of Pharmaceutical Education and Research 2021;55:s265–74.

https://doi.org/10.5530/ijper.55.1s.59.

- 32. Davis EL. Cardiovascular Effects of Isometric and Isotonic Exercises;1970.
- Sridharan G, Ramani P, Patankar S, Vijayaraghavan R. Evaluation of salivary metabolomics in oral leukoplakia and oral squamous cell carcinoma. J Oral Pathol Med. 2019;48:299–306.
- Peer Review #2 of "Impact of COVID-19 outbreak on the mental health status of undergraduate medical students in a COVID-19 treating medical college: a prospective longitudinal study (v0.2)" 2020.

Available:https://doi.org/10.7287/peerj.101 64v0.2/reviews/2.

- 35. Website n.d. Saraswathi I, Saikarthik J, Senthil Kumar K, Srinivasan KM, Ardhanaari M, Gunapriya R. Impact of COVID-19 outbreak on the mental health status of undergraduate medical students in a COVID-19 treating medical college: a prospective longitudinal study [Internet]. PeerJ. 2020;8:e10164. Available:http://dx.doi.org/10.7717/peerj.10 164.
- Tahmasebi S, Qasim MT, Krivenkova MV, Zekiy AO, Thangavelu L, Aravindhan S, et al. The effects of oxygen-ozone therapy on regulatory T-cell responses in multiple sclerosis patients. Cell Biol Int 2021;45: 1498–509.
- Vivekanandhan K, Shanmugam P, Barabadi H, Arumugam V, Daniel Raj Daniel Paul Raj D, Sivasubramanian M, et al. Emerging Therapeutic Approaches to Combat COVID-19: Present Status and Future Perspectives. Front Mol Biosci 2021;8:604447.
- Maxim Asa M. The Effects of Isometric and Isotonic Exercises on the Strength of Skeletal Muscle. 1959.
- Wadhwa R, Paudel KR, Chin LH, Hon CM, Madheswaran T, Gupta G, et al. Anti-inflammatory and anticancer activities of Naringenin-loaded liquid crystalline nanoparticles in vitro. Journal of Food Biochemistry 2021;45. Available:https://doi.org/10.1111/jfbc.1357
- 2. Wahab PUA, PU. 40. Abdul Wahab M, Senthilnathan Madhulaxmi Ρ. Muthusekhar MR, Vohra Y, et al. Scalpel Versus Diathermy in Wound Healing After Mucosal Incisions: A Split-Mouth Study. Journal of Oral and Maxillofacial Surgery 2018;76:1160-4. Available:https://doi.org/10.1016/j.joms.20

Available:https://doi.org/10.1016/j.joms.20 17.12.020.

© 2021 Harshini et al.; This is an Open Access article distributed under the terms of the Creative Commons Attribution License (http://creativecommons.org/licenses/by/4.0), which permits unrestricted use, distribution, and reproduction in any medium, provided the original work is properly cited.

Peer-review history: The peer review history for this paper can be accessed here: https://www.sdiarticle4.com/review-history/74445